

Technical Data Sheet

Pressure / Temperature / Humidity / Air Velocity / Airflow / Sound level

KISTOCK DATALOGGER HVAC range : KTH-CO₂-E

Temperature / Humidity / CO

KEY POINTS

- 20 000 measurement points
- 2 configurable setpoint alarms
- Gas input for calibration
- Fast data download (1000 values per seconds)
- IP40 housing
- Supplied with 1 m of silicone tube

TECHNICAL FEATURES

Displayed units	°C, °F, %RH, °Ctd, °Ftd, ppm	
Resolution	0.1°C, 0.1°F, 0.1%RH, 1 ppm	
Setpoint alarm	2 setpoint alarms on each channel	
Frequency of measurement	From 15 s to 24 h From -20 to +70 °C	
Working temperature		
Storage temperature	From -40 to +85 °C	
Battery life	3 years (on the basis of 1 measurement each 15 minutes at 20°C)	

TECHNICAL FEATURE OF THE INTERNAL SENSOR

	Hygrometry	Temperature	CO ₂
Type of sensor	CMOS		NDIR
Measuring range	From 5 to 95 %RH	From -20 to +70 °C	From 0 to 5000 ppm
Accuracy*	Accuracy (Repetability, linearity, hysteresis): ±2%RH (from 15°C to 25°C) Factory calibration uncertainty: ±0.88 %HR Temperature dependence: ±0.04 x (T-20) %RH (if T<15°C or T>25°C)	From-20 to 0°C: 2% of reading value ±0.6 °C From 0 to 30 °C: ±0.5 °C From 30 to 70 °C: 1.5% of reading value	±50 ppm +3% of reading value
Response time (t ₆₃)	50 s (Vair = 2 m/s)	25 s (V = 2 m/s)	> 120 seconds (ambient use) > 20 s in forced gas generation

^{*}All accuracies indicated in this document were stated in laboratory conditions and can be guaranteed for measurements carried out in the same conditions, or carried out with calibration compensation.

FEATURES OF HOUSING

Size

120 x 80 x 55 mm

Weight

250 g

Display

2 lines LCD screen Size: 45 x 28.5 mm

Control

2 buttons: Select and OK

Material

ABS housing

Protection

IP 40

PC communication

1 input for male Jack connector 3.5

European directives

2004/108/EC EMC 2006/95/EC Low Voltage 2011/65/EU RoHS II 2012/19/EU WEEE

Battery power supply

Type lithium 3.6 V

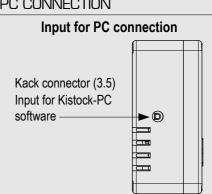
Visual alarm

2 electroluminescent diodes (green and

Environment

Air and neutral gases

PC CONNECTION



RECORDER FUNCTIONS

Five recording modes

KISTOCK can record in five different ways:

- "Immediate" mode records values according a predefined interval.
- "Minimum", "Maximum" and "Average" record automatically the calculation of minimum, maximum and average of measured values during an interval recording.
- "Monitoring" mode allows to get an accurate history report during error events to help troubleshooting, without stopping the measurement logging. To proceed this way, you just have to define:
- a record interval to be used whilst the reading are beyond the setpoints
- a record interval for the values measured during each reading beyond the setpoints. Furthermore, you can also let your KISTOCK record non-stop ("loop" recording option).

Four types of dataset start

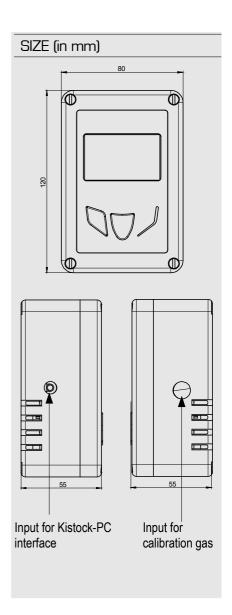
Once your recording mode has been set, you can launch your dataset :

- With a delayed start (with predefined date and time)
- · With the software
- · With push-button
- With "Online" option. In this case, your datasets are directly sent, saved and displayed on your PC in real time.

Six types of dataset stop

You can stop your dataset :

- According to a date and time (if it was started the same way)
- According to a period
- According to a predefined number of recording points
- Once the storage capacity is full
- With "Stop" option of the software
- By holding "OK" key for at least if this function has been previously activated by the software.



DISPLAY



°C.. Temperature in degree Celsius °F.. Temperature in degree Fahrenheit

%RH...Relative Humidity

ppm: concentration of CO, in ppm

END Dataset is finished

REC One value is being recording

LOG Flashing : dataset has not started vet

Constant : data set is in progress

FULL

Slow flashing: dataset is taking 8090% of storage capacity

Fast flashing: dataset is taking 90100% of storage capacity

Constant : storage capacity filled up

12 Channel No. which is measuring

ACT Refresh of displayed measurement

TIME Display of measurement and recording intervals

Low battery indicator

MIN
Displayed values correspond
to maximum and minimum
values of the channels

Alarm action type : rising or falling action

SOFTWARE



 Configuration and data processing software KILOG software enables you to configure, save and process your data in a very simple way.

•	Software	Ref.	KILOG-N
•	USB interface	Ref.	I-KIC2

• Complete set: software + 1 interface...... Ref. KIC2 KILOG



KILOG CFR software

KILOG CFR software is the key tool for users who requires traceability, in accordance with 21CFR-Part11 standards. Security and integrity of data are guaranteed: it is not possible to modify or tamper with the data.



KISTOCK-PC interface

This USB cable enables you to connect your KISTOCK to your PC.. Ref. I-KIC2

Interface Ref. I-KIC2

Complete kit: KILOG 1CFR software + 1 interface...Ref. KIC2-CFR-N



Software is compatible with the former range of Kistock.

ACCESSORIES



KNT data collector.

KNT data collector allows you to collect measurements from one or several KISTOCK directly on-site (up to 500,000 values stored). Data can be displayed and printed from the KNT or download to your PC. *Ref. KNT 310*

CALIBRATION

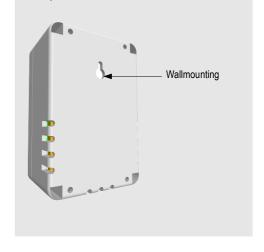
KISTOCK dataloggers can be supplied with calibration certificate as an option.

WARRANTY PERIOD

KISTOCK dataloggers have 1-year guarantee for any manufacturing defect (return to our After-Sales Service required).

FIXATION

With its fixing system by wallmounting,, it is possible to transport or fix the Kistock KTH-CO2-E easily.



PERFORM A CONTROL OF THE KTH-CO2-E

Follow this procedure to perform a control of the KTH-CO2-E:

- > Connect the KTH-CO₂-E to the kilog software to set the atmospheric pressure.
- > Launch a dataset with a 15 s measurements frequency.
- > Unscrew the screw on the right side of the datalogger.
- Connect a bottle of CO₂ standard gas on the pressure connection of the KTH-CO2 with the supplied silicone

tube

- Generate a gas flow of 30l/h.
- > Wait for the stabilisation of the measurement, about 3 minutes for an optimum stabilisation
- > Read the values indicated by the KTH-CO2-E.

PRECAUTIONS FOR USE

Please always use the device in accordance with its intended use and within parameters described in the technical features in order not to compromise the protection ensured by the device.

www.kimo.fr

Distributed by:

